



Introduction to BPNA Mobile App and Web App



Downloading the mobile app and accessing the web app





Search for *BPNA* in the App Store (iPhone, iPad) or Play Store (Android) and install the app.

Not available for Blackberry or Windows

Phones.


The App is also available on a desktop version. Visit https://bpna2022-bpna.web.indrina.com/ to access the Web App on your Chrome browser.

Signing in

To install the event on the mobile app and to access the webapp, sign in with your BPNA Login credentials.

By signing in, you will have a personal profile, allowing you to access the virtual sessions, interact with other attendees and schedule one-to-one appointments.

Once signed in, your favourites, notes and other personal content will be synced between your mobile devices and webapp.





If you are having any issues signing in, please email conference@bpna.org.uk

Mobile app home page

1- Home

Read all the latest news about the event

2- Programme

View the full event programme, sponsored symposia and posters

3- Exhibition Hall

Browse all sponsors, charities and publishers



1 2 3 4 5

4- Interact

Connect with other attendees through Chat or the Event Feed

5- More

Find more information about the conference, evaluation form, as well as detailed instructions on how to use the app

Web app home page

- **1- Programme:** View the full event programme
- **2- Exhibition Hall:** Browse all sponsors, charities and publishers
- **3- Posters:** Browse all posters incl. pdfs and audio
- **4- Faculty:** Browse all speakers and chairs or search for one
- 5- Chat: Network with other attendees
- **6- Sponsored Symposia:** View details of the sponsored symposia
- **7- News messages:** Stay up to date with the latest news messages



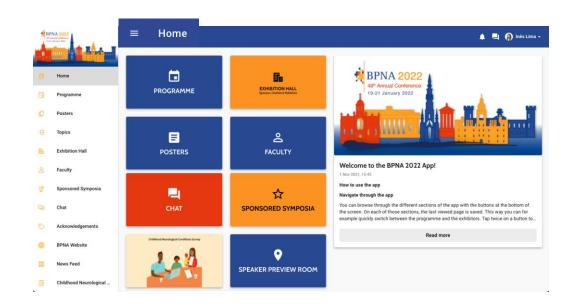
Web app home page

- **8- Research:** Complete the Childhood Neurological Conditions Survey
- **9- Upcoming Sessions:** Click directly on the sessions happening now
- **10- Info & More:** Find information about the conference, evaluation form and more
- 11- Search: Know (part of) the title of a session, poster, exhibitor or the name of a person? Search here to find its details



Web app side menu

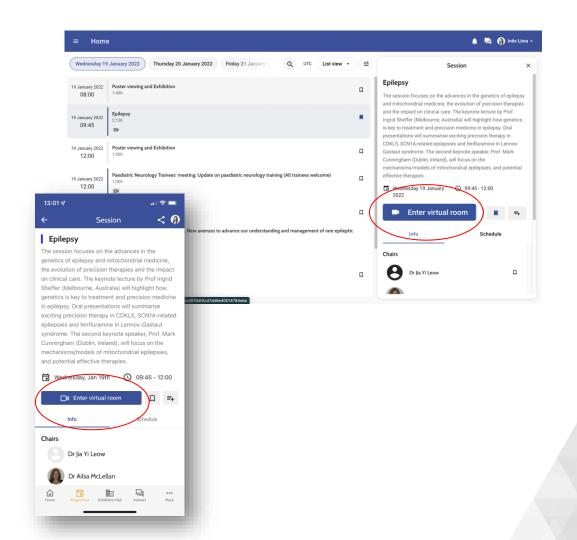
Access the information displayed on the home page also through the Side Menu. You may also start a chat or schedule an appointment through this menu, search through persons, presentations, companies, etc. and browse through the frequently asked questions.



View Live Sessions

To view sessions live, go to Programme and click on the session you would like to view.

Access the session by clicking Enter Virtual Room button. This will take you through a Zoom webinar waiting room.



Abstracts and Posters

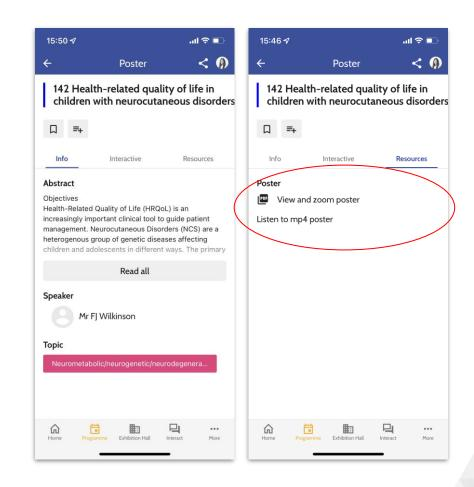
Click the poster you are interested in to find out more about it, such as who the presenters are or to view the poster.

Click on Resources to view and listen to the poster.

Click on Interactive to ask the presenter a question.

Tap on Read all to view the full abstract.

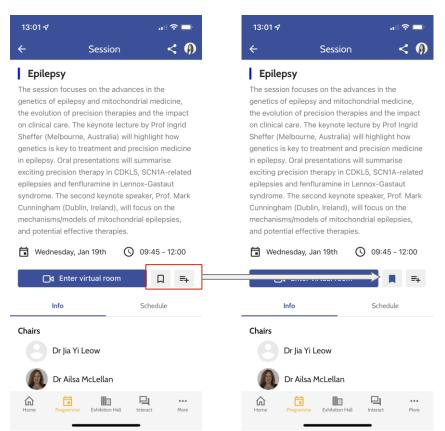
On the Bookmark and Make Notes buttons, you can save the posters and make notes of your choice.



Create your personal programme & take notes

Tap the bookmark icon to save items for later reference.

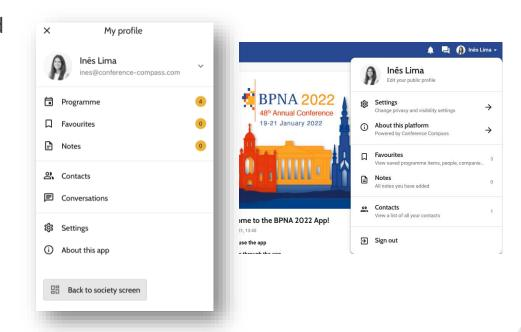
Click the Create Note icon to add a note for an item.



Create your personal programme & take notes

Sessions and presentations are added to Programme. Faculty, posters, and exhibitors are added to Favourites.

Access your saved items through My Profile, accessible on the top right corner of the mobile app or on the profile menu of the webapp.

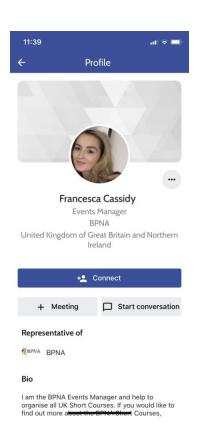


Interact with other attendees

In the profile of another attendee, you can:

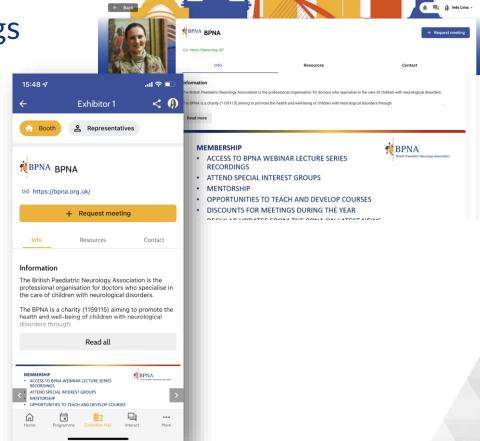
- Start a conversation
- Schedule an appointment
- Add them as a Contact

Find other attendees and an overview of all your conversations in the Interact button of the mobile app or the Chat tab on the side menu of the web app



Interact with exhibitors and schedule one-to-one meetings

On the page of each exhibitor you will find their information, resources, and contact details. You can chat or request a meeting with the option to add a virtual room for a one-to-one meeting.



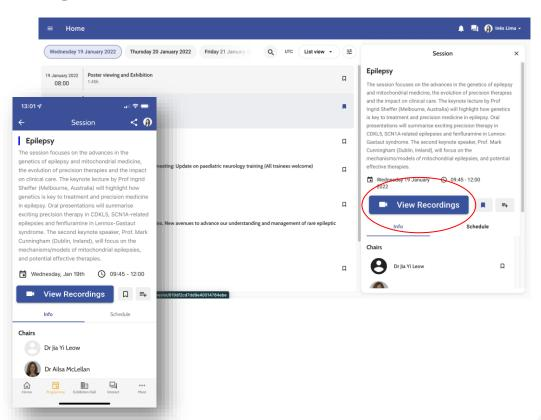
View on-demand recordings

To view the on-demand recordings, go to

Programme and click on the session you would like to view.

Access the recording by clicking on View Recordings button.

Recordings will be available for 30 days.



Evaluate the BPNA sessions and conference

Got feedback or tips for the sessions and overall event?

To evaluate the sessions, go to the Interactive tab of each one and click Start Evaluation.

Click the More button on the mobile app or Info & More on the web app. Then select BPNA Evaluation form to evaluate the conference.

